



European Union European Regional Development Fund

### **Project Situation**

4<sup>th</sup> Learning Journey











Cardiff, 11<sup>th</sup> of July 2018



#### INDEX

- 1. Brief Description of the project
- 2. Main advances of the project and indicators
- 3. State of situation of the JPR
- 4. Next steps

Annex I. Monitoring of the milestones of the project

Annex II. Financial Execution (2<sup>nd</sup> Progress Report)



### **1. Brief Description of the project**

#### 1. Brief Description of the project



## MANUMIX aims to strengthen and improve the effectiveness and efficiency of innovation policy-mixes for AM at regional level through EVALUATION AND POLICY LEARNING

MANUMIX's final goal is to improve 4 policy instruments related to each region's ERDF Operational Programme 2014-2020 (policy mixes)

**Specific Objectives** 

- To analyse and improve regional RDI policy-mixes in the area of advanced manufacturing
- To strengthen and improve the evaluation of regional RDI policy-mixes for advanced manufacturing
- To ensure a better RDI policy-mix implementation and management

#### **1. Brief Description of the project**



#### MANUMIX is a 4 year project starting in January 2017 and finishing in December 2020.

It is structured in two phases:

#### PHASE I: Learning and Action Plan Design (2 years)

MAIN OUTPUT: Definition of the Local Action Plans

Each region will define an action plan to change its MANUMIX policy-instrument or its management (i.e. evaluation system at policy-mix level) by December 2018.

#### PHASE II: Action Plan Implementation (2 years)

MAIN OUTPUT: Implementation of the local Action Plans

Action plans must be implemented throughout 2019-2020 (phase II)

In Phase I, will specifically address 5 thematic co-learning areas (learning pillars):

- 1. Innovation policy-mix for advanced manufacturing
- 2. Monitoring and indicators
- 3. Action-oriented evaluation: how to make use of evaluation for decision-making purposes?
- 4. Evaluation of innovation policy-mixes: towards an integrated evaluation
- 5. Evaluation management: means, resources and efficiency in terms of cost/benefit






#### The activities planned for the last semester are almost done

The main activity for the following semester is writing down the action plan, which is the main output of the phase I

Situation of the main activities of the project



#### **Good practices**

Good practices submitted

Good practices approved (under validation)

Peer review exercises

3<sup>rd</sup> Stakeholders' meetings (2 more by the end of 2018)

#### Communication



Newsletters

Website update and publications in social networks



#### The outputs are the tangible deliverables of the project which contribute to the results

They are directly related to the activities to be developed throughout the project

#### **MANUMIX project output indicators**

INDICATORS	TARGET	BASQUE COUNTRY	LITHUANIA	PIEDMONT	WEST WALES & THE VALLEYS	ACHIEVED	We have submitted 9
Number of policy learning events organised	30	4	2	5	4	15	good practices to the GP database, that are
Number of good practices identified	8	-	-	-	-	$\bigcirc$	pending approval by the JS
Number of people with increased professional capacity due to their participation in interregional cooperation activities	44	-	-	-	-	-	
Number of action plans developed	4	-	-	-	_		These action plans
Number of appearances in media (e.g. press)	28	16	3	9	3	31	are the main output of the phase I. Each
Average number of sessions at the project pages per reporting period	6,000	352	NA	NA	NA	352	region must elaborate an action plan this semester



### Each participating region has a self-defined indicator and a target that the action plans must take into account.

#### Partners self-defined performance indicators

	INDICATORS	TARGET	ACHIEVED
Policy instrument 1: Basque Country	Number of improved instruments cofounded by ERDF and related with AM	2	0
Policy instrument 2: Lithuania	Number of financed projects, related to advanced manufacturing	5	0
Policy instrument 3: Piedmont	Number of indicators (selected among those of the ERDF ROP 2014-2020) to be applied to the regional evaluation system to assess the policy implementation process, consistency and impact.	3	0
Policy instrument 4: West Wales & the Valleys	Number of enterprises supported to introduce new to the market products	245	35



### In addition, there are result indicators which are the direct effects of MANUMIX's action plans

#### They should be achieved by the end of the project

#### **MANUMIX project result indicators**

INDICATORS	TARGET	DISTRIBUTION	ACHIEVED
Number of Growth & Jobs or ETC programmes addressed by the project where measures inspired by the project will be implemented 100% of policy instruments addressed with structural funds link	4	1 per region	0
Number of other policy instruments addressed by the project where measures inspired by the project will be implemented	0		0
Estimated amount of Structural Funds (from Growth & Jobs and/ or ETC) influenced by the project (in EUR)	4,300,000	Only Lithuania	0
Estimated amount of other funds influenced (in EUR)	0		0



#### The indicators are the core of the project

All partners should pay attention to the targets established

Instructions for all the partners

- All partners should monitor the results achieved by their activities.
- The indicators are as important as the financial execution.
- All partners should complete the indicators.
- All the partners must keep evidences of the indicators. This information must be sent to Innobasque.
- The evidence is necessary to justify the execution of the project in the Progress Reports.



### **3. State of situation of the JPR**

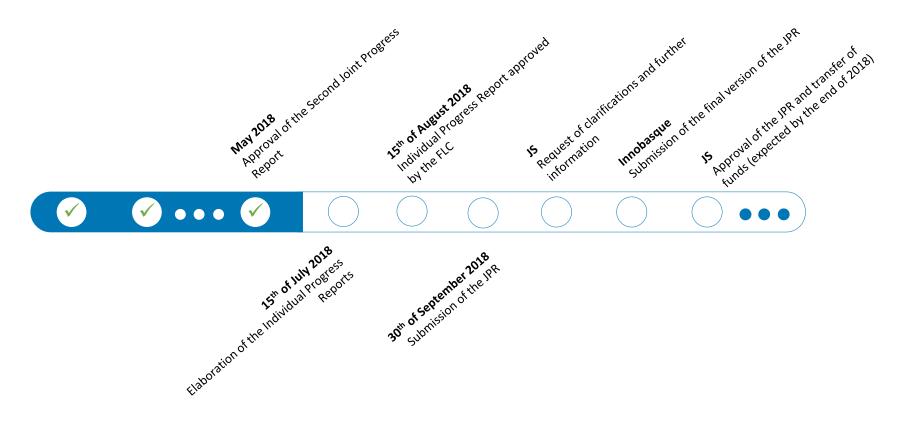
#### 3. State of situation of the JPR



#### The Joint Progress Report was approved by the end of May

We must begin the elaboration of the 3<sup>rd</sup> semester progress report.

15<sup>th</sup> of July is the deadline to send the individual progress report to the FLC.





### 4. Next steps

14

#### 4. Next steps



#### This semester should be focused on elaborating the action plans

The last project meeting of the first period will be held in Brussels in November.

#### **Next Steps**

- Finalisation of the Peer Review Exercises
- Finalisation of the evaluation and monitoring system benchmarking
- Elaboration of the action plans
- Preparation of the 5<sup>th</sup> project meeting in Brussels
- Regional Stakeholders meetings
- Elaboration of the 3<sup>rd</sup> Joint Progress Report

#### 4. Next steps

### Please, bear in mind meeting deadlines!



#### And there is an intense work to do

All partners must elaborate a draft of their action plan before the 5<sup>th</sup> LJ

Next steps	July	August	September	October	November	December
Peer review sessions – final documents						
Final document Basque Country (Orkestra)	31					
Final document Lithuania (Orkestra)	31					
Final document Wales (Orkestra with MOSTA)			30			
Preparation for 5 <sup>th</sup> Learning Journey -learning pillar						
Orkestra sends the guidelines for partners' presentations			7			
Each partner prepares and sends a draft presentation				12		
Orkestra provides feedback				19		
Partners send final presentation to Orkestra				26	5	
Diffusion of presentations among partners					2	
Preparation of Q&A for the learning workshop					2-10	
Preparation for 5 <sup>th</sup> Learning Journey -action plans						
Each partner sends the draft regional action plan to Orkestra and lead partner				15		
Feedback from Orkestra (content) and lead partner (project requirements)				26	5	
Stakeholders meeting						
3 <sup>rd</sup> Progress Report						
Submission of the PR to FLC	15					
Submission of the PR to LP		15				
LP submits the PR to JS			30			
<b>^</b> †	h Loorning					
	<sup>h</sup> Learning ney-Cardiff-				5 <sup>th</sup> Learning Iney-Brussel	S-



### Annex I. Monitoring of the milestones of the project



#### Annex I. Monitoring of the milestones of the project

#### All of the activities to be finished by the end of the third semester have been done

#### **Objective** ACTIVITY OUTPUTS Result Elaboration of the Study Joint Base-Line Study 1 Done 1 7 Project management meeting 3 In progress Workshop 5 3 In progress Study visit 4 3 In progress a) EXCHANGE OF EXPERIENCE Learning Journey Minutes from L J 5 3 In progress Learning document 5 3 In progress Methodology for the peer review 1 1 Done 3 Peer review exercises Starting -Stakeholders meetings Stakeholders meetings 20 15 In progress Off line activities 1 Communication strategy 1 Done Newsletters 5 3 In progress Website update and publications in social On line activities 8 **b) COMMUNICATION AND** 3 In progress networks DISEMMINATION Partner's websites update 8 3 In progress Press communication activities Press releases 20 18 In progress High level political dissemination event **Events** 1 -In 2020 Steering Comittee meeting 5 Minutes from the Steering Comittee meeting 3 In progress Partnership agreement 1 1 Done Project decission making structure definition 1 1 Done Individual progress reports (phases I & II) 30 12 In progress c) PROJECT MANAGEMENT Other Joint progress report (phase I) 4 2 In progress Annual joint progress report (phase II) 2 In 2019-20 \_ 1 In 2020 Final project report \_ In 2018 Action plans 4 \_

#### Some indicators should be updated once the partners elaborate their progress reports



#### Annex I. Monitoring of the milestones of the project

#### Before the end of the project, there are new tasks to complete

The elaboration of the action plans will be one of the main tasks of this semester

	Activity	Outputs	<b>S4</b> 1 2 3 4 5 6	
	Elaboration of the Study	Joint Base-Line Study		
		Project management meeting	1 1	
		Workshop	1 1	
		Study visit	1 1	
a) EXCHANGE OF EXPERIENCE	Learning Journey	Minutes from L J	1 1	
		Learning document	1 1	
		Methodology for the peer review		
		Peer review exercises	1	
	Stakeholders meetings	Stakeholders meetings	4 4	<b>1 PER REGION</b>
	Off line activities	Communication strategy		
		Newsletters	1 1	
h) COMMUNICATION AND	On line activities	Website update and publications in socia		
b) COMMUNICATION AND DISSEMINATION	On line activities	networks	1 1	
DISSEMIINATION		Partner's websites update	1 1	
	Press communication activities	Press releases	4 4	1 PER REGION
	Events	High level political dissemination event		
	Steering Comittee meeting	Minutes from the Steering Comittee meeting	1 1	
		Partnership agreement		
		Project decission making structure definition		
c) PROJECT MANAGEMENT		Individual progress report	6	
	Other	Joint progress report (phase I)	1	
		Annual joint progress report (phase II)		
		Final project report		
		Action plans	4	<b>1 PER REGION</b>



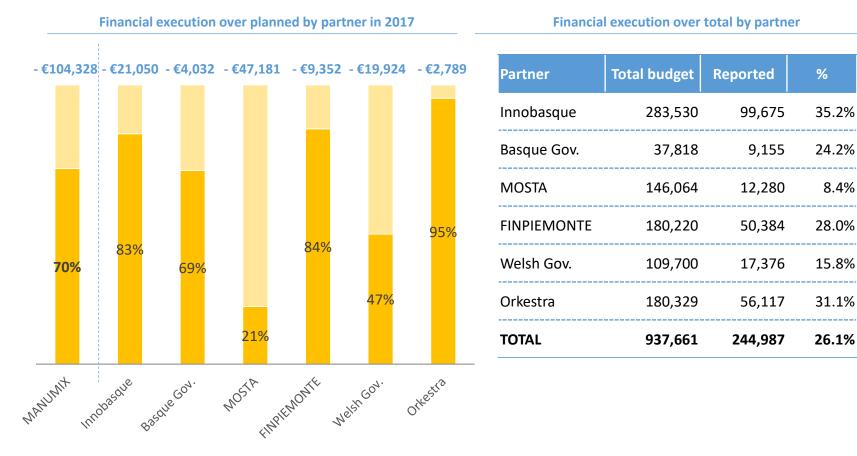
### **Annex II. Financial Execution (2nd Progress Report)**



#### Annex II. Financial Execution (2<sup>nd</sup> Progress Report)

#### In 2017, we only spent the 70% of what we had planned

It is necessary that each partner reschedules its budget in order to follow the spending plan. What was not possible to spend can be spent during the following semesters

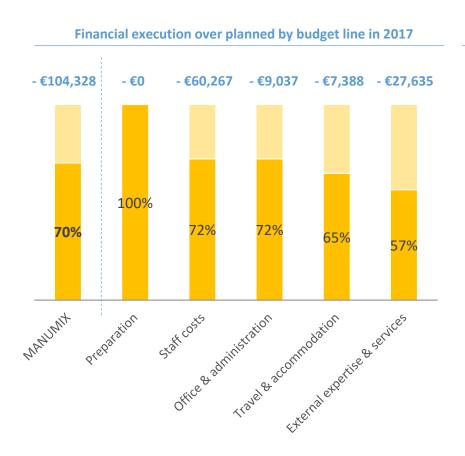




#### Annex II. Financial Execution (2<sup>nd</sup> Progress Report)

#### All budget lines are below the planned level

The budget line that shows the highest level of execution is staff cost (72% of the planned budget for 2017; 28,3% of all the available budget), but is still low



Financial execution over total by budget line

Budget line	Total budget	Reported	%
Preparation	15,000	15,000	100.0%
Staff costs	555,353	156,934	28.3%
Office & administration	83,300	23,540	28.3%
Travel & accommodation	86,400	13,613	15.8%
External expertise & services	197,608	35,901	18.2%
Equipment	-	-	-
TOTAL	937,661	244,987	26.1%



#### Financial execution by budget line and partner over planned expenditure in 2017

Pudgot lino	li	nnobasqu	e	Basque Gov.			MOSTA			FINPIEMONTE			V	Velsh Gov		Orkestra		
Budget line	Planned	Reported	%	Planned	Reported	%	Planned	Reported	%	Planned	Reported	%	Planned	Reported	%	Planned	Reported	%
Preparation	15,000	15,000	100%	0	0	0%	0	0	0%	0	0	0%	0	0	0%	0	0	0%
Staff costs	56,978	45,390	79.66%	8,250	7,765	94.12%	43,010	6,997	16.27%	38,032	37,989	99,89%	24,000	13,776	57.40%	46,930	45,015	95.92%
Office & administration	8,546	6,809	79.67%	1,237	1,165	94.16%	6,451	1,050	16.27%	5,704	5,698	99.90%	3,600	2,066	57.40%	7,039	6,752	95.93%
Travel & accommodation	3,000	3,896	129.87%	1,500	225	14.99%	1,500	2,539	169.3%	7,500	2,118	28.24%	4,500	1,534	34.09%	3,000	3,301	110.02%
External expertise & services	37,200	28,580	76.83%	2,200	0	0%	8,500	1,694	19.93%	8,500	4,578	53.86%	5,200	0	0%	1,936	1,049	54.17%
Equipment	0	0	0%	0	0	0%	0	0	0%	0	0	0%	0	0	0%	0	0	0%
TOTAL	120,724	99,675	82.56%	13,187	9,155	69.42%	59,461	12,280	20.65%	59,736	50,384	84.34%	37,300	17,376	46.59%	58,905	56,117	95.27%



#### Annex II. Financial Execution (2<sup>nd</sup> Progress Report)

#### Financial execution by budget line and partner over total budget

Dudant Par	I	Innobasque			Basque Gov.			MOSTA			FINPIEMONTE			Velsh Gov		Orkestra		
Budget line	Total budget	Reported	%	Total budget	Reported	%	Total budget	Reported	%	Total budget	Reported	%	Total budget	Reported	%	Total budget	Reported	%
Preparation	15,000	15,000	100%	0	0	0%	0	0	0%	0	0	0%	0	0	0%	0	0	0%
Staff costs	123,418	45,390	36.78%	20,625	7,765	37.65%	100,056	6,997	6.99%	111,148	37,989	34.18%	64,000	13,776	21.52%	136,106	45,015	33.07%
Office & administration	18,512	6,809	36.78%	3,093	1,165	37.66%	15,008	1,050	6.99%	16,672	5,698	34.18%	9,600	2,066	21.52%	20,415	6,752	33.08%
Travel & accommodation	16,500	3,896	23.61%	7,500	225	3.00%	12,000	2,539	21.16%	19,500	2,118	10.86%	13,500	1,534	11.36%	17,400	3,301	18.97%
External expertise & services	110,100	28,580	25.96%	6,600	0	0%	19,000	1,694	8.92%	32,900	4,578	13.92%	22,600	0	0%	6,408	1,049	16.37%
Equipment	0	0	0%	0	0	0%	0	0	0%	0	0	0%	0	0	0%	0	0	0%
TOTAL	283,530	99,675	35.15%	37,818	9,155	24.21%	146,064	12,280	8.41%	180,220	50,384	27.96%	109,770	17,376	15.83%	180,329	56,117	31.12%



# MANUMIX Interreg Europe



European Union European Regional Development Fund











